## Home Of The Cast Iron Radiator





www.carronheating.co.uk T: 01400 263 319 | E: sales@carronheating.co.uk

#### Quality Backed With A Lifetime Guarantee

A great deal of skill and work goes into producing our range of cast iron radiators, and we are enormously proud to declare that Carron have been awarded the ISO 9001:2015 accreditation for quality management. Our radiators also meet the rigorous standards set out in BS EN 442-2 and carry the CE mark.

Our radiators are assembled and finished by hand in Carron's Lincolnshire workshop and are subject to regular inspections, carried out at each stage throughout the process. Each section is sand cast using CNC moulds and 3D modelling techniques together with efficient cast production line. The result is a crisp, detailed decoration, which achieves a superior aesthetic quality.

Upon receipt of an order, sections are transferred to our specially built paint shop or to the polishing workshop to receive the first layer of paint or first round of polishing depending on the client's preference. Once dry, they are put through a rigorous, high pressure testing process. We ensure every section is tested well beyond that of normal water pressure found in UK domiciles.

When each radiator has passed the testing phase, they can then be transferred back to the spray team to complete Carron's unique dual painted method: this is where a final round of painting or hand polishing is carried out to produce a high quality finish.

Now completed they are given a final inspection and a Quality Control stamp of approval when they can be prepared for dispatch.

#### Constant Warm Ambient Temperature

Carron traditional radiators are perfectly positioned between the heritage and charm of historic design and the pragmatic efficiency required of 21st century heating.

There is common misconception that cast iron radiators are inefficient and expensive to run compared to modern day counterparts, a point we'd argue. The cast iron sections retain heat for longer and gradually releases the warmth creating a constant warm ambient temperature. Thus, Carron radiators more than match the performance of present heating solutions.

These heating characteristics make them ideally suited to work alongside alternative fuel sources, such as ground source heat pumps and solar powered heating supplies. Cast iron is a robust material and its incredible longevity makes it an economical investment, sure to last several generations.

The added visual appeal and styling mean Carron radiators are at home in period homes and restoration projects but are by no means out of place in contemporary dwellings, industrial and cutting edge developments and decor. Our radiators come with a lifetime guarantee, such is the trust we have in the quality of work we produce.



Our Hand Burnished/Satin Polished finish is achieved by using abrasives to polish the surface of the Cast Iron. We then apply light oil to the radiator prior to despatch. This will require maintaining by reapplying the oil as required. Any contact with moisture should be avoided and therefore we do not recommend using this finish in bathrooms etc. An option to lacquer coat these finishes is available which negates the need for this maintenance.

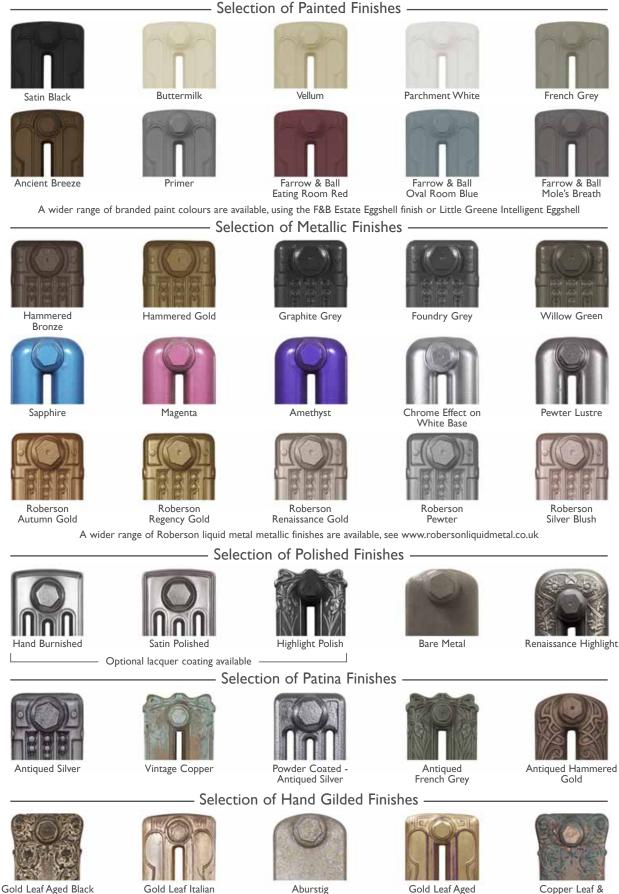
Due to the limitation of the printing process/photography, please note that colours may vary from the actual painted finish. We recommend you request a free colour swatch prior to purchase. (Not available for Highlight Polish, Hand Burnished & Satin Polished Finishes.)

As each radiator is hand built and seal compression/machined faces vary slightly, measurements given are for guidance only and should not be used for the location of pipe work.

#### **Bespoke Finishes**

Here at Carron we pride ourselves on the level of bespoke detailing and options we are able to provide. With our on-site paint and spray shop we can finish any radiator from a choice of over 10,000 colours and offer an expert colour matching service to attain even greater levels of customisation.

We can also finish the radiators in a selection of product specific paints which come in a range of finishes, such as semi-gloss, full gloss and satin.



Aged Red

Gold Leaf Aged Purple

Antiqued Hammered

Copper Leaf & Verdigris





Satin Polished Height 615mm

More paint finishes on page 3

#### The Narrow Victorian 2 Column

This ever popular traditional design has stood the test of time and has been manufactured for over a century.

The narrow profile of the 2 column radiator (also available in 3 column) make them ideally suited to areas within the home where space is limited like a hallway or landing. Only 70mm deep.

Available in over 10,000 painted **colours** including Farrow & Ball, Little Greene and Roberson Liquid Metals. Specialist finishes are also available in Pewter Lustre, Hand Burnished, Satin Polished, Highlight and Antique.



Roberson Little Greene Liquid Metals







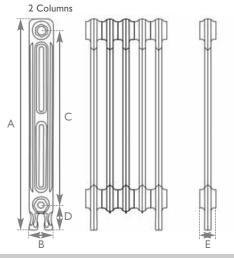


Antiqued French Grey Height 615mm 2 Columns



Height 615mm 2 Columns

Buttermilk Height 615mm 2 Columns



																			Elec	tric Heating Elem	ents
	Section Height		Llaight	Llaight	\A/; dala		a 50			Weigh	. ( 0)			Vall Stays	·	0/			1200W Output	1500W Output	2000W Output
Code	A (mm)		C (mm)	D (mm)	E (mm)	BTU's	Watts	BTU's	Watts	Empty	Filled	HAN103	HAN104	HAN205	HAN206	LD055	LD056	RTO035	Min sections	Min sections	Min sections
LD183/184	615	70	500	80	53	153	45	194	57	2.5	2.8	$\checkmark$	√	$\checkmark$	$\checkmark$	$\checkmark$	$\checkmark$	Х	10 (27‡)	II (33‡)	12 (44‡)






More paint finishes on page 3



Ancient Breeze Height 735mm 3 Columns



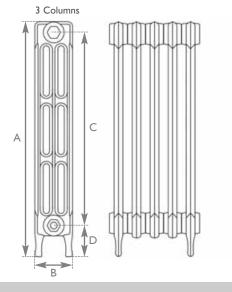
Roberson Bronze Height 735mm 3 Columns Height 735mm 3 Columns







The Victorian 3 Column




Hammered Gold Height 735mm

3 Columns

																			Elec	tric Heating Elem	ents
	Section Height						a 50	Delt	a 60	Weigh	it (Kg)		\	Vall Stays	(Suitable I	Fitting)			1200W Output	1500W Output	2000W Output
	A (mm)						Watts	BTU's	Watts	Empty	Filled	HAN103	HAN104	HAN205	HAN206	LD055	LD056	RTO035	Min sections	Min sections	Min sections
TCR022/023	735	120	600	102	61	283	83	359	105	5.25	6.09	$\checkmark$	~	$\checkmark$	$\checkmark$	~	$\checkmark$	~	9 (14‡)	10 (18‡)	II (24‡)





#### The Victorian 4 Column

The Victorian 4 Column is the most popular cast iron radiator in the Carron range. It is available in **5 heights** including 325mm, 460mm, 660mm, 760mm and 810mm. This gives great flexibility when specifying your cast iron radiators to meet your heating requirements. These old school style radiators add a fantastic period feel to your property and offer superb value for money.

The Victorian 4 Column is custom built in sections and can be floor standing or wall mounted. Use our BTU calculator to work out how many sections are needed to heat your space effectively.

Available in over 10,000 painted colours and bespoke finishes.



4 Columns

Roberson Baroque Height 760mm

F&B Great White Height 660mm 4 Columns

Foundry Grey Height 460mm

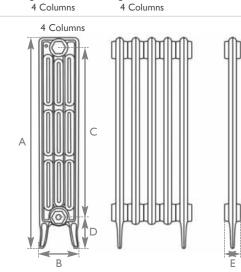
4 Columns



More paint finishes on page 3

F&B Matchstick Height 325mm 4 Columns





																		1	Elec	tric Heating Elem	ents
Code			Section Height			Delt	ta 50	Delt	a 60	Weigh	nt (Kg)		\	Vall Stays	(Suitable F	itting)			1200W Output	1500W Output	2000W Output
Code	A (mm)	B (mm)	C (mm)	D (mm)	E (mm)	BTU's	Watts	BTU's	Watts	Empty	Filled	HAN103	HAN104	HAN205	HAN206	LD055	LD056	RTO035	Min sections	Min sections	Min sections
TBK126/127	325	145	205	80	50	139	41	175	51	3.2	3.7	$\checkmark$	$\checkmark$	$\checkmark$	$\checkmark$	~	$\checkmark$	√	II (29‡)	12 (37‡)	13 (49‡)
MAR060/061	460	140	300	105	61	185	54	232	68	3.8	4.4	$\checkmark$	~	$\checkmark$	$\checkmark$	~	$\checkmark$	$\checkmark$	9 (22‡)	10 (28‡)	II (37‡)
LD015/016	660	140	500	115	61	261	77	330	97	5.6	6.5	$\checkmark$	~	$\checkmark$	$\checkmark$	$\checkmark$	$\checkmark$	<	9 (16‡)	10 (19‡)	II (26‡)
MAR011/012	760	140	600	115	61	306	90	386	113	6.5	7.5	$\checkmark$	~	$\checkmark$	$\checkmark$	$\checkmark$	$\checkmark$	$\checkmark$	9 (13‡)	10 (17‡)	II (22‡)
LD013/014	810	160	640	120	61	355	104	451	132	8.0	9.2	$\checkmark$	9 (12‡)	10 (14‡)	( 9‡)						





Hand Burnished, Height 760mm 7





Hand Burnished Height 740mm

More paint finishes on page 3


HAND ASSEMBLED



A traditional Victorian radiator which was first produced in America in the 1880s.

The traditional 6 Column Victorian radiator is available in **4 heights** including 365mm, 625mm, 740mm and 920mm. The variation in height makes the Victorian 6 Column ideal for restricted spaces sited under windowsills or large open spaces with its high heat output.

Select from **over 10,000 painted colours** including Farrow & Ball, Little Greene and Roberson Liquid Metals. Specialist finishes are also available in Pewter Lustre, Hand Burnished, Satin Polished, Highlight and Antique.



Ancient Breeze Height 920mm 6 Columns

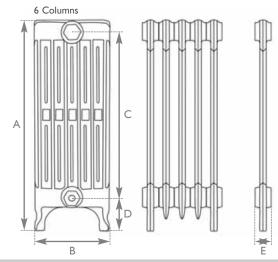
Satin Black Height 740mm 6 Columns



6 Columns



F&B Skylight Height 365mm 6 Columns



																		[	Elec	tric Heating Elem	ents
Cada	Llaight	\A/; dala	Llaight	Llaight	Section Width	0.00	a 50		a 60	Weigh	( 0)			,	(Suitable I					1500W Output	2000W Output
Code	A (mm)	B (mm)	C (mm)	D (mm)	E (mm)	BTU's	Watts	BTU's	Watts	Empty	Filled	HAN103	HAN104	HAN205	HAN206	LD055	LD056	RTO035	Min sections	Min sections	Min sections
LD213/214	365	220	220	110	60	217	64	257	75	4.3	5.0	$\checkmark$	$\checkmark$	$\checkmark$	$\checkmark$	~	$\checkmark$	Х	9 (19‡)	10 (23‡)	(3 ‡)
TBK112/113	625	220	480	105	52	360	105	460	135	10.1	11.2	$\checkmark$	√	$\checkmark$	$\checkmark$	$\checkmark$	$\checkmark$	Х	(  ‡)	( 4‡)	12 (19‡)
LD208/209	740	220	600	105	60	440	129	561	165	9.3	10.5	$\checkmark$	~	$\checkmark$	~	~	$\checkmark$	Х	9 (9‡)	10 (12‡)	( 6‡)
LD078/079	920	215	790	95	58	559	164	644	189	11.0	12.4	$\checkmark$	$\checkmark$	$\checkmark$	$\checkmark$	$\checkmark$	$\checkmark$	Х	10 (7‡)	10 (9‡)	11 (12‡)

(Electric Heating Elements) ‡Denotes the minimum number of sections required to achieve maximum heat output for the heating element. For the full rangefinishes of electric heating elements, see page 75



IIIų́III

Graphite Grey

Height 330mm 9 Columns

Hammered Bronze

Height 330mm

9 Columns

F&B Off-Black Height 330mm





Satin Black Height 330mm 9 Columns



French Grey Height 330mm 9 Columns



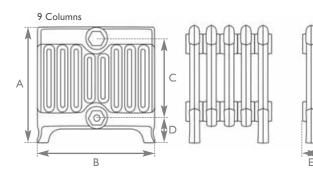
Buttermilk Height 330mm 9 Columns



F&B Oval Room Blue Height 330mm 9 Columns


Right: Vintage





																			Elect	tric Heating Eleme	ents
Call	Section Height	VA/: Jele	Listake	Listake	VAC: July	0.00	a 50	Delt		Weigh	. ( 0)				(Suitable F	0/				1500W Output	2000W Output
Code	A (mm)	B (mm)	C (mm)	D (mm)	E (mm)	BTU's	Watts	BTU's	Watts	Empty	Filled	HAN103	HAN104	HAN205	HAN206	LD055	LD056	RTO035	Min sections	Min sections	Min sections
LD009/010	330	330	217	75	56	332	97	418	123	7.8	8.9	Х	Х	Х	Х	Х	X	Х	10 (12‡)	( 5‡)	12 (21‡)
(El	lectric He	ating Ele	ments) ‡	Denotes	the mini	mum n	umber	of secti	ons re	quired t	o achie	ve maxim	um heat o	utput for	the heatin	g eleme	nt. For t	he full rar	nge/finishes of ele	ctric heating elem	nents, see page 75

















Graphite Grey Height 1030mm

More paint finishes on page 3


#### The Rathmell 2 Column

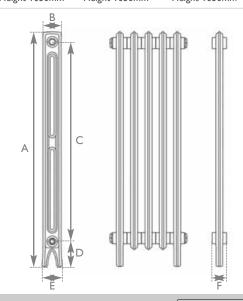
The Rathmell 2 Column is the latest addition to the contemporary Rathmell cast iron range. The design for this radiator is unique to the Carron range as it was designed by our in-house team who based this radiator on the Rathmell 4 Column, which was first created 3 years ago.

This radiator, although still traditional, brings a more modern look with the arched foot and the concave profile to the outer edge of the casting. Due to the narrow profile of the 2 columns, this radiator is suitable for hallways and thoroughfares, allowing more room within your home.

Available in over 10,000 painted colours and bespoke finishes.







																				Elect	tric Heating Elem	ents
					Section Width			a 50	Delt	a 60	Weigh	t (Kg)		١	Wall Stays	(Suitable F	itting)			1200W Output	1500W Output	2000W Output
					E (mm)		BTU's	Watts	BTU's	Watts	Empty	Filled	HAN103	HAN104	HAN205	HAN206	LD055	LD056	RTO035	Min sections	Min sections	Min sections
TBK137/138	1030	81	867	115	88	62	289	85	365	107	5.6	6.3	$\checkmark$	$\checkmark$	$\checkmark$	$\checkmark$	$\checkmark$	Х	$\checkmark$	9 (14‡)	10 (18‡)	11 (24‡)

(Electric Heating Elements) ‡Denotes the minimum number of sections required to achieve maximum heat output for the heating element. For the full range/finishes of electric heating elements, see page 75





# Aberson Baroque Height 460mm Paterson Renaissance Gol Height 65mm Paterson Graphite Height 65mm

Height 810mm More paint finishes on page 3

#### The Rathmell 4 Column

Available in 3 different heights, this stylish cast iron radiator design features a curved top and crisp lines.

The Rathmell cast iron radiators feet are seamlessly incorporated and delicately shaped with an inner arch. These combine to give the Rathmell cast iron radiator a more contemporary feel than the traditional Victorian model.

Carron cast iron radiators include **FREE UK Mainland delivery** (Minimum spend and T&Cs apply) and are available in **over 10,000 colours** 

Little Greene Roberson — PAINT & PAPER Liquid Metals



Hammered Bronze Height 810mm 4 Columns

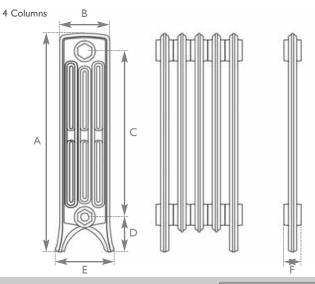


Buttermilk Height 665mm 4 Columns



Antiqued French Grey Height 460mm 4 Columns





																				Elec	tric Heating Elem	ents
Code	Section	\A/idth	Hoight	Hoight	\A/idth	Dopth		ta 50	Delt		0	it (Kg)				(Suitable I	0/				1500W Output	2000W Output
Code	A (mm)	B (mm)	C (mm)	D (mm)	E (mm)	F (mm)	BTU's	Watts	BTU's	Watts	Empty	Filled	HAN103	HAN104	HAN205	HAN206	LD055	LD056	RTO035	Min sections	Min sections	Min sections
TBK072/073	460	160	300	110	180	63	201	59	252	74	4.2	4.9	Х	Х	Х	X	~	$\checkmark$	~	9 (20‡)	10 (25‡)	II (34‡)
TBK067/068	665	150	498	112	170	63	289	85	366	107	5.7	6.6	Х	Х	Х	X	$\checkmark$	$\checkmark$	~	9 (14‡)	10 (18‡)	(24‡)
TBK074/075	810	150	640	115	180	62	350	102	443	130	7.35	8.52	Х	Х	Х	Х	$\checkmark$	$\checkmark$	$\checkmark$	9 (12‡)	10 (15‡)	II (20‡)



Roberson Bronze Height 810mm

More paint finishes on page 3



The Rathmell 6 & 9 Column



Vintage Copper Height 810mm 6 Columns

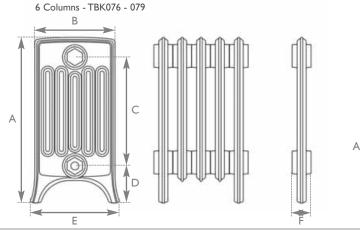


Roberson Fine Gold Height 460mm 6 Columns

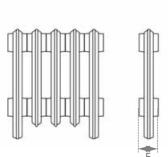


Roberson Graphite Height 340mm 9 Columns





9 Columns - TBK070/071 В С  $(\bigcirc)$ D Е



																				Elec	tric Heating Elem	ents
Code	Section	\A/:dah	Llaight	Llaight	\A/; dala	Denth	Delt				Weigh	. ( 0/			,	(Suitable I	0/			1200W Output	1500W Output	2000W Output
Code	A (mm)	B (mm)	C (mm)	D (mm)	E (mm)	F (mm)	BTU's	Watts	BTU's	Watts	Empty	Filled	HAN103	HAN104	HAN205	HAN206	LD055	LD056	RTO035	Min sections	Min sections	Min sections
TBK076/077	460	220	300	105	240	63	280	82	351	103	5.8	6.7	Х	Х	Х	Х	~	$\checkmark$	Х	9 (15‡)	10 (18‡)	II (24‡)
TBK078/079	810	230	640	120	260	63	509	149	650	190	10.93	12.42	Х	Х	Х	Х	$\checkmark$	$\checkmark$	Х	9 (8‡)	10 (10‡)	( 3‡)
TBK070/071	340	340	215	77	350	62	348	102	440	129	6.5	7.6	Х	Х	Х	Х	Х	Х	Х	9 (12‡)	10 (15‡)	II (20‡)





Height 785mm



Bare Metal Height 590mm

#### More paint finishes on page 3

## The Duchess 2 Column

The Duchess cast iron radiator comes in two heights, 590mm and 785mm and is one of our most popular models. The options of both floor standing and wall hung makes the Duchess 2 column a versatile cast iron radiator.

With its simple fresh appearance, it suits both traditional and contemporary properties and suits a wide range of painted finishes/hand burnished finishes which makes this a great choice for any room, any colour and any style of décor.

Follow Us On Social Media



Blackened Bronze Height 785mm

Chrome Effect on White Base Height 785mm

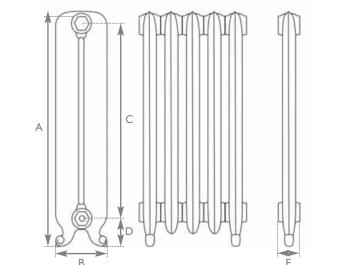




Willow Green Height 590mm



Parchment White



																			Elec	tric Heating Elem	ents
`odo	Hoight	\A/idth	Hoight	Hoight	Section Width		a 50	Delt		Weigh	. 0/			Vall Stays	`	0/				1500W Output	2000W Output
Lode	A (mm)	B (mm)	C (mm)	D (mm)	E (mm)	BTU's	Watts	BTU's	Watts	Empty	Filled	HAN103	HAN104	HAN205	HAN206	LD055	LD056	RTO035	Min sections	Min sections	Min sections
BK023/024	590	175	450	100	71	298	87	375	110	8.8	10.4	$\checkmark$	√	$\checkmark$	$\checkmark$	$\checkmark$	$\checkmark$	$\checkmark$	8 (14‡)	9 (17‡)	10 (23‡)
BK021/022	785	175	640	100	71	382	112	481	141	11.6	13.6	$\checkmark$	8 (11‡)	9 (13‡)	10 (18‡)						

(Electric Heating Elements) ‡Denotes the minimum number of sections required to achieve maximum heat output for the heating element. For the full range/finishes of electric heating elements, see page 75

Co TB TB









Satin Polished Height 330mm

More paint finishes on page 3

#### The Duchess 4 Column

Having a low profile making it ideal for conservatories or under low window sills, the Duchess 4 column is a floor standing only cast iron radiator available in 330mm high.

With its plain curved profile it suits a wide variety of applications, including traditional and contemporary properties.

The Duchess 4 column, looks fantastic in both metallic paint and polished options. This models design epitomises the 'traditional' cast iron radiator.

For our full range of accessories including **valves**, **wall stays** and **bleed nipples** see pages 68-75.





Parchment White Height 330mm



F&B Skylight Height 330mm



Graphite Grey Height 330mm



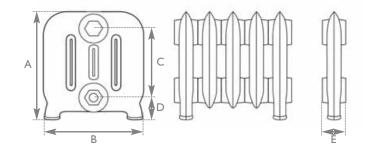
Antiqued French Grey Height 330mm



Satin Black Height 330mm




Hammered Bronze Height 330mm



																			Elec	tric Heating Elem	ients
Cada	Section Height	\A/: dala	Llaight	Llaight	\A/; dala	Den	a 50			Weigh	. ( 0)			Vall Stays	·	0/				1500W Output	2000W Output
Code	A (mm)	B (mm)	C (mm)	D (mm)	E (mm)	BTU's	Watts	BTU's	Watts	Empty	Filled	HAN103	HAN104	HAN205	HAN206	LD055	LD056	RTO035	Min sections	Min sections	Min sections
TBK124/125	330	310	205	70	75	286	84	357	105	8.3	10.1	Х	Х	Х	Х	Х	Х	Х	8 (14‡)	8 (18‡)	9 (24‡)







Ancient Breeze Height 480mm

Height 620mm Height 770mm More paint finishes on page 3

#### The Eton

The Eton's simplicity, with a design consisting of straight edges and a curved top, is the perfect fit for a range of environments. It is both visually stunning and highly functional.

Its plain design can be accentuated with the addition of a bespoke finish or looks stunning in the hand burnished finish.

Available in 3 heights including 480mm, 620mm and 770mm, the Eton cast iron radiator can be floor standing or wall mounted.

Hand-assembled and rigorously tested in Lincolnshire by Master Craftsmen.



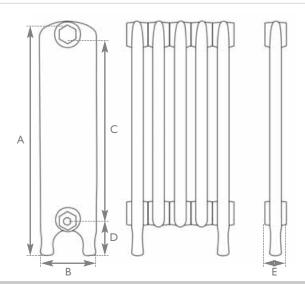
Aburstig Gold Leaf Height 770mm

Roberson Silver Blush Height 620mm



F&B Pitch Black Height 480mm





																			Elec	tric Heating Elem	ents
Code	Section	المله (/ ۸ (	Llaight	Lloight	10/:dela				a 60	U 0	nt (Kg)			Wall Stays	·	0/				1500W Output	2000W Output
Code	A (mm)	B (mm)	C (mm)	D (mm)	E (mm)	BTU's	Watts	BTU's	Watts	Empty	Filled	HAN103	HAN104	HAN205	HAN206	LD055	LD056	RTO035	Min sections	Min sections	Min sections
TBK118/119	480	150	340	100	66	182	53	231	68	6.7	7.7	$\checkmark$	~	$\checkmark$	$\checkmark$	~	Х	$\checkmark$	9 (23‡)	9 (28‡)	10 (38‡)
TBK128/129	620	150	480	100	66	226	66	283	83	7.7	9.0	$\checkmark$	✓	$\checkmark$	$\checkmark$	~	Х	$\checkmark$	9 (18‡)	9 (23‡)	10 (30‡)
TBK120/121	770	150	630	100	66	272	80	343	100	9.0	10.7	$\checkmark$	~	$\checkmark$	$\checkmark$	~	Х	$\checkmark$	9 (15‡)	9 (19‡)	10 (25‡)







Satin Polished Height 765mm

More paint finishes on page 3

#### The Narrow Eton

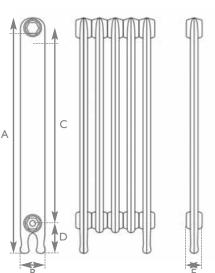
With its slender profile, the Narrow Eton cast iron radiator, is a slim version of our classic designed Eton. At just **80mm deep**, makes a great choice for hallways, corridors and spaces with restricted width. Its simple design fits both modern and period properties.

This floor standing only model with a height of 765mm, looks great in both painted and polished finishes.

Available in over 10,000 painted colours including Farrow & Ball, Little Greene and Roberson Liquid Metals. Specialist finishes are also available in Pewter Lustre, Hand Burnished, Satin Polished and Antique.







																			Elec	tric Heating Elem	ents
	Section Height						ta 50	Delt	a 60	Weigh	t (Kg)		V	Vall Stays	(Suitable I	Fitting)			1200W Output	1500W Output	2000W Output
Code	A (mm)	B (mm)	C (mm)	D (mm)	E (mm)	BTU's	Watts	BTU's	Watts	Empty	Filled	HAN103	HAN104	HAN205	HAN206	LD055	LD056	RTO035	Min sections	Min sections	Min sections
TBK122/123	765	80	603	100	50	173	51	218	64	4.7	5.3	$\checkmark$	√	$\checkmark$	$\checkmark$	$\checkmark$	$\checkmark$	Х	11 (24‡)	12 (29‡)	13 (39‡)

(Electric Heating Elements) ‡Denotes the minimum number of sections required to achieve maximum heat output for the heating element. For the full range/finishes of electric heating elements, see page 75







Parchment White Height 610mm Ancient Breeze Height 795mm

More paint finishes on page 3

#### The Princess

The shallow depth of 125mm make the Princess cast iron radiator ideal for hallways or similar narrow thoroughfares which spacing is critical. With a variety of heights to choose from, 460mm, 610mm and 795mm makes it easier to achieve the correct BTU's for the room being heated.

This popular model of radiator, works well in a wide section of colours and finishes such as hand burnished, painted or in one of our specialised metallic paints. This radiator can also be wall or floor mounted.

Little Greene Roberson — PAINT & PAPER Liquid Metals



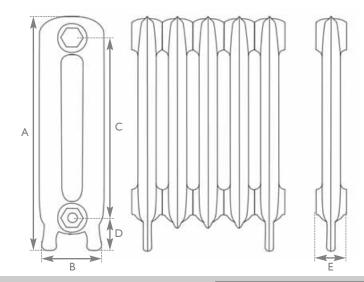


F&B Parc Arsenic H Height 795mm

Parchment White Height 610mm French Grey Height 610mm

Grey Hand Burnished 0mm Height 460mm Foundry Grey Height 460mm





																			Elec	tric Heating Elem	ents
Code				Section Height			a 50	Delt	a 60	Weigh	nt (Kg)		١	Nall Stays	(Suitable F	itting)			1200W Output	1500W Output	2000W Output
Code	A (mm)	B (mm)	C (mm)	D (mm)	E (mm)	BTU's	Watts	BTU's	Watts	Empty	Filled	HAN103	HAN104	HAN205	HAN206	LD055	LD056	RTO035	Min sections	Min sections	Min sections
TBK102/103	460	125	300	105	76	171	50	213	62	5.3	6.2	$\checkmark$	✓	$\checkmark$	$\checkmark$	$\checkmark$	$\checkmark$	$\checkmark$	8 (24‡)	8 (30‡)	9 (40‡)
TBK104/105	610	125	450	105	75	226	66	281	83	7.8	8.8	$\checkmark$	<ul> <li>✓</li> </ul>	$\checkmark$	$\checkmark$	$\checkmark$	$\checkmark$	$\checkmark$	8 (18‡)	8 (23‡)	9 (30‡)
TBK106/107	795	125	640	105	76	315	92	397	116	9.3	11.9	$\checkmark$	✓	$\checkmark$	$\checkmark$	~	$\checkmark$	$\checkmark$	8 (13‡)	8 (16‡)	9 (22‡)







Carron Colour Range Height 750mm

## The Peerless 2 Column

With sharp lines combined with a curved top, the Peerless cast iron radiator provides a very contemporary design.

The depth helps provide a significant heat output and the cast iron ensures the heat is retained long after the heating system has been switched off.

The Peerless lends itself to a multitude of colours and finishes. Select from over 10,000 colour options.

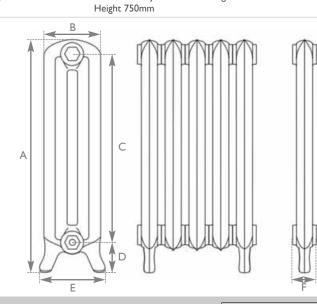
See page 3 or www.carronheating.co.uk for more finishes.





F&B Pale Hound Height 550mm





																				Elec	tric Heating Elem	ents
					Section Width			a 50	Delt	a 60	Weigh	nt (Kg)		١	Nall Stays	(Suitable I	itting)			1200W Output	1500W Output	2000W Output
Code	A (mm)	B (mm)	C (mm)	D (mm)	E (mm)	F (mm)	BTU's	Watts	BTU's	Watts	Empty	Filled	HAN103	HAN104	HAN205	HAN206	LD055	LD056	RTO035	Min sections	Min sections	Min sections
TBK108/109	550	190	400	100	215	77	284	83	355	104	9.1	10.8	$\checkmark$	$\checkmark$	$\checkmark$	$\checkmark$	~	$\checkmark$	~	8 (14‡)	8 (18‡)	9 (24‡)
TBK110/111	750	190	600	100	215	77	398	117	503	148	11.9	14.3	$\checkmark$	8 (10‡)	8 (13‡)	9 (17‡)						

(Electric Heating Elements) ‡Denotes the minimum number of sections required to achieve maximum heat output for the heating element. For the full range/finishes of electric heating elements, see page 75







Parchment White Height 645mm

More paint finishes on page 3

## The Liberty 1 Column

Inspired by the Art Nouveau movement, the Liberty cast iron radiator makes a superb statement piece within any décor but without a dominating floral pattern. Embracing the essence of this style with the flowing lines and detailed foot, the Liberty cast iron radiator is a versatile choice looking good in both painted and polished finishes.

Also available as a **2 column** model.

Carron cast iron radiators include FREE UK Mainland delivery (Minimum spend and T&Cs apply)





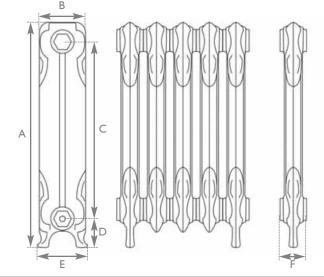
Antiqued French Grey , Height 645mm





Hammered Bronze Height 645mm





																				Elect	ric Heating Elem	ents
Code	Hoight	\A/idth	Hoight	Section	\A/idth	Dopth	Den				Weigh				,	(Suitable F	0/				1500W Output	2000W Output
Code	A (mm)	B (mm)	C (mm)	D (mm)	E (mm)	F (mm)	BTU's	Watts	BTU's	Watts	Empty	Filled	HAN103	HAN104	HAN205	HAN206	LD055	LD056	RTO035	Min sections	Min sections	Min sections
TBK044/045	645	135	500	95	145	81	300	88	374	110	7.2	9.3	$\checkmark$	7 (14‡)	8 (17‡)	9 (23‡)						

(Electric Heating Elements) ‡Denotes the minimum number of sections required to achieve maximum heat output for the heating element. For the full range/finishes of electric heating elements, see page 75



Gold Leaf Aged Purple

The Liberty 2 Column

Inspired by the Art Nouveau movement, the Liberty cast iron radiator makes a superb statement piece within any décor but without a dominating floral pattern. Embracing the essence of this style with the flowing lines and detailed foot, the Liberty cast iron radiator is a versatile choice looking good in both painted and polished finishes.

Also available as a **1 column** model.

Recommended in Satin or Highlight Polish.

Follow Us On Social Media









Gold Leaf Italian Aged Red Height 865mm

More paint finishes on page 3





Gold Leaf Aged Black Height 865mm

Highlight Polish Height 865mm

Willow Green Height 865mm

																			Elec	tric Heating Elem	ents
Code	Hoight	\A/idth	Hoight	Section Height	\A/idth	Dere				Weigh	( 0)			Nall Stays	·	0/				1500W Output	2000W Output
Code	A (mm)	B (mm)	C (mm)	D (mm)	E (mm)	BTU's	Watts	BTU's	Watts	Empty	Filled	HAN103	HAN104	HAN205	HAN206	LD055	LD056	RTO035	Min sections	Min sections	Min sections
TBK042/043	865	220	700	120	81	537	157	685	201	14.3	18.0	$\checkmark$	~	$\checkmark$	$\checkmark$	$\checkmark$	$\checkmark$	~	7 (8‡)	8 (10‡)	9 (13‡)







Antiqued Silver Height 790mm

#### More paint finishes on page 3

#### The Dragonfly

The Dragonfly Cast iron radiator epitomises organic Art Nouveau design. Featuring lily pads, bull rushes, and as the radiator name suggests, dragonflies, this cast iron radiator boasts a unique ornate feet detail. An impressive output of 462 BTU's per section make this 790mm cast iron radiator great performer as well as aesthetically pleasing.

The extensive detail on this cast iron radiator is further enhanced by selecting our specialist patina finish, antique French grey.

Available in **over 10,000 painted colours** and bespoke finishes.



Highlight Polish Height 790mm


Satin Polished Height 790mm

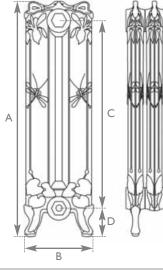


Roberson Royal Gold Height 790mm



Hammered Bronze Height 790mm







																			Elec	tric Heating Elem	ents
Code	Section	\A/: dala	Haight	Haidha	)A/idala	Delta		Delt		Weigh					(Suitable F					1500W Output	2000W Output
Code	A (mm)	B (mm)	C (mm)	D (mm)	E (mm)	BTU's	Watts	BTU's	Watts	Empty	Filled	HAN103	HAN104	HAN205	HAN206	LD055	LD056	RTO035	Min sections	Min sections	Min sections
TBK046/047	790	225	620	105	85	462	136	578	169	12.2	15.1	$\checkmark$	~	$\checkmark$	$\checkmark$	$\checkmark$	$\checkmark$	$\checkmark$	7 (9‡)	8 (11‡)	8 (15‡)

(Electric Heating Elements) ‡Denotes the minimum number of sections required to achieve maximum heat output for the heating element. For the full range/finishes of electric heating elements, see page 75



**Highlight Polished** 



Roberson Pewter Height 585mm & 795mm

#### More paint finishes on page 3

#### The Deco

With its strong geometric forms, bring a touch of 1930s glamour to your home with the Deco cast iron radiator. The subtle Art Deco detailing transforms this radiator into an elegant option to some of our more highly decorative models and can suit a more minimalist setting.

Available in two heights of 585mm and 795mm, this model it suitable for both floor and wall mounting.

Select from over 10,000 painted colours and bespoke finishes.



Roberson Little Greene Liquid Metals





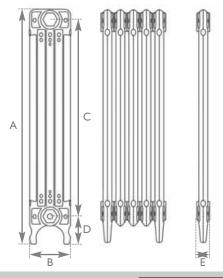
Height 795mm



Height 585mm



F&B Borrowed Light Height 585mm



																			Elec	tric Heating Elem	ents
Codo	Hoight	\A/idth	Hoight	Hoight	Section Width	2 0.0			a 60		t (Kg)			Vall Stays	`	0/				1500W Output	2000W Output
Code	A (mm)	B (mm)	C (mm)	D (mm)	E (mm)	BTU's	Watts	BTU's	Watts	Empty	Filled	HAN103	HAN104	HAN205	HAN206	LD055	LD056	RTO035	Min sections	Min sections	Min sections
TBK050/051	585	140	450	100	52	202	59	253	74	5.2	6.3	$\checkmark$	$\checkmark$	$\checkmark$	$\checkmark$	Х	Х	$\checkmark$	II (20‡)	II (25‡)	12 (34‡)
TBK048/049	795	140	660	100	52	267	78	337	99	7.1	8.4	$\checkmark$	~	$\checkmark$	$\checkmark$	Х	Х	$\checkmark$	11 (15‡)	(19‡)	12 (26‡)

, Height 795mm

(Electric Heating Elements) ‡Denotes the minimum number of sections required to achieve maximum heat output for the heating element. For the full range/finishes of electric heating elements, see page 75

С Т Т







More paint finishes on page 3

#### The Daisy

With the daisy design organically growing from scroll detailed feet, combined with the arched top adorned with further daisy and ribbon detail, it's of no surprise the Daisy cast iron radiator is our most popular decorative design.

French in origin and dating from the 1890s the Daisy cast iron radiator is available in two heights, 595mm and 780mm making it a versatile radiator for use throughout the home.

Available in over 10,000 painted colours and bespoke finishes.



Roberson Little Greene<sup>\*</sup> Liquid Metals





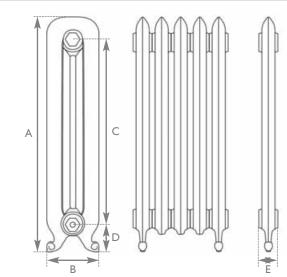
Height 780mm

Height 780mm






Height 595mm



																			Elect	tric Heating Elem	ents
Code	Hoight	\A/idth	Section Height	Hoight	\A/idth	2 0.0				Weigh	( 0/			Vall Stays	·	0/				1500W Output	2000W Output
Code	A (mm)	B (mm)	C (mm)	D (mm)	E (mm)	BTU's	Watts	BTU's	Watts	Empty	Filled	HAN103	HAN104	HAN205	HAN206	LD055	LD056	RTO035	Min sections	Min sections	Min sections
TBK086/087	595	175	400	110	66	270	79	338	99	8.6	10.1	$\checkmark$	9 (15‡)	9 (19‡)	10 (25‡)						
TBK084/085	780	175	600	95	66	362	106	456	134	11.3	13.3	$\checkmark$	~	$\checkmark$	$\checkmark$	$\checkmark$	$\checkmark$	$\checkmark$	9 (11‡)	9 (14‡)	10 (19‡)







Copper Leaf & Verdigris Height 800mm

#### More paint finishes on page 3

## The Verona

The versatile Verona cast iron radiator was originally manufactured in Massachusetts – USA by the revered American Radiator Company. The sections are heavily detailed with cherubs, dragons and lions and are entwined with vine leaves.

Using bespoke finishes such as antiqued French grey or selecting one of the burnished options further highlight this cast iron radiators superb detail.

For our full range of accessories including valves, wall stays and bleed nipples see pages 68-75.



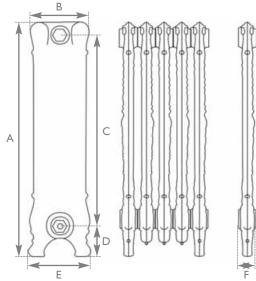


Roberson Old Silver Height 800mm

Height 800mm







																				Elect	tric Heating Elem	ents
Code	Section Height							a 50	Delt	a 60	Weigh	t (Kg)		V	Vall Stays	(Suitable F	itting)			1200W Output	1500W Output	2000W Output
Code	A (mm)	B (mm)	C (mm)	D (mm)	E (mm)	F (mm)	BTU's	Watts	BTU's	Watts	Empty	Filled	HAN103	HAN104	HAN205	HAN206	LD055	LD056	RTO035	Min sections	Min sections	Min sections
LD005/006	800	200	640	110	215	62	384	112	488	143	14.3	16.5	$\checkmark$	$\checkmark$	$\checkmark$	$\checkmark$	Х	Х	$\checkmark$	9 (11‡)	10 (13‡)	11 (18‡)

(Electric Heating Elements) #Denotes the minimum number of sections required to achieve maximum heat output for the heating element. For the full range/finishes of electric heating elements, see page 75







Autumn Gold Highlight Height 500mm

More paint finishes on page 3

### The Ribbon 2 Column

The 2 column Ribbon is available in 3 heights and features a Celtic band pattern gracefully flowing down the radiator.

Originally manufactured by the American Radiator Company, circa 1880, originals of this model can be typically found in churches throughout the world.

If a higher heat output is required we also offer the Ribbon 4 column radiator.

Available in over 10,000 painted colours including Farrow & Ball, Little Greene and Roberson Liquid Metals. Specialist finishes are also available in Pewter Lustre, Hand Burnished, Satin Polished, Highlight and Antique.



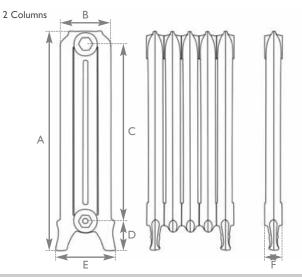


2 Columns

2 Columns



Height 500mm 2 Columns



																				Elec	tric Heating Elem	ents
Code	Section	\A/idth	Hoight	Hoight	\A/idth	Dopth		a 50			Weigh	( 0)				(Suitable I	0/				1500W Output	2000W Output
Code	A (mm)	B (mm)	C (mm)	D (mm)	E (mm)	F (mm)	BTU's	Watts	BTU's	Watts	Empty	Filled	HAN103	HAN104	HAN205	HAN206	LD055	LD056	RTO035	Min sections	Min sections	Min sections
TBK132/133	500	185	340	110	215	67	227	67	282	83	8.3	10.0	$\checkmark$	$\checkmark$	$\checkmark$	$\checkmark$	~	$\checkmark$	Х	9 (18‡)	9 (22‡)	10 (30‡)
TBK116/117	650	185	485	110	215	67	298	87	371	109	10.9	12.9	$\checkmark$	$\checkmark$	$\checkmark$	$\checkmark$	$\checkmark$	$\checkmark$	Х	9 (14‡)	9 (17‡)	10 (23‡)
TBK134/135	795	185	630	110	215	67	388	114	490	144	11.8	14.6	$\checkmark$	$\checkmark$	$\checkmark$	$\checkmark$	~	$\checkmark$	Х	9 (11‡)	9 (13‡)	10 (18‡)









Hammered Gold Height 810mm

More paint finishes on page 3

### The Ribbon 4 Column

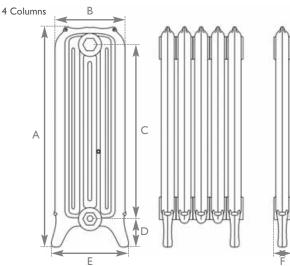
The 4 column Ribbon is available in 2 heights and features a Celtic band pattern gracefully flowing down the radiator.

Originally manufactured by the American Radiator Company, circa 1880, originals of this model can be typically found in churches throughout the world.

Carron cast iron radiators include **FREE UK Mainland delivery** (Minimum spend and T&Cs apply)







																					Elec	tric Heating Elem	ents
Code						Section Width			a 50	Delt	a 60	Weigh	t (Kg)		١	Wall Stays	(Suitable F	itting)			1200W Output	1500W Output	2000W Output
Code		A (mm)	B (mm)	C (mm)	D (mm)	E (mm)	F (mm)	BTU's	Watts	BTU's	Watts	Empty	Filled	HAN103	HAN104	HAN205	HAN206	LD055	LD056	RTO035	Min sections	Min sections	Min sections
TBK114/	/115	530	260	350	110	285	71	379		479	140	11.36	13.01	$\checkmark$	$\checkmark$	$\checkmark$	$\checkmark$	$\checkmark$	$\checkmark$	Х	8 (11‡)	9 (14‡)	10 (18‡)
TBK130/	131	810	265	630	112	290	71	579	170	740	217	19.2	22.0	$\checkmark$	$\checkmark$	$\checkmark$	$\checkmark$	$\checkmark$	$\checkmark$	Х	8 (7‡)	9 (9‡)	10 (12‡)







Highlight Polish Height 985mm

### The Antoinette

The Antoinette cast iron radiator with its French Chateau styling makes the ideal statement piece whilst offering an impressive sectional BTU of 425. The intricate detail on this cast iron radiator lends itself perfectly for the hand burnished finish offered by Carron.

Our tallest decorative cast iron radiator at 985mm high, is only 155mm in depth and floor standing making the Antoinette suitable for all rooms including hallways.

Available in over 10,000 painted colours including Farrow & Ball, Little Greene and Roberson Liquid Metals. Specialist finishes are also available in Pewter Lustre, Hand Burnished, Satin Polished, Highlight and Antique.





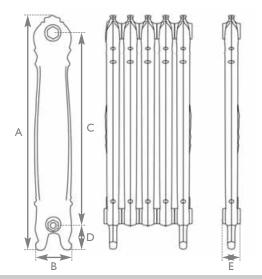


Ancient Breeze Height: 985mm




Height: 985mm

Height: 985mm



																			Elec	tric Heating Elem	ents
Code	Section         Section         Section         Section         Section         Wall Stays         Suitable Fitting           Height         Width         Height         Width         Delta 50         Delta 60         Weight (Kg)         Wall Stays (Suitable Fitting)           A (mm) B (mm) [C (mm))         [mm] E (mm)         [mm] Katting [C (mm) [C (mm [C (m																1500W Output	2000W Output			
Code	A (mm)	B (mm)	C (mm)	D (mm)	E (mm)	BTU's	Watts	BTU's	Watts	Empty	Filled	HAN103	HAN104	HAN205	HAN206	LD055	LD056	RTO035	Min sections	Min sections	Min sections
LD180/181	985	155	790	125	76	425	125	538	158	14.1	16.3	$\checkmark$	$\checkmark$	$\checkmark$	$\checkmark$	$\checkmark$	$\checkmark$	Х	8 (10‡)	8 (12‡)	9 (16‡)







Height 670mm

### More paint finishes on page 3

## The Churchill

Originally the Churchill cast iron radiator style was heavy featured in government buildings. Due to its extraordinary high BTU output, up to 591 BTU's per section, making this cast iron radiator perfect for heating larger rooms.

Dating from the 1880s, this robust highly functional design is available in 2 heights, 670mm and 975mm. With it industrial styling, metallic painted finishes complete the look.

For our full range of accessories including **valves**, **wall stays** and **bleed nipples** see pages 68-75.








Vintage Copper Height 670mm



																			Elec	tric Heating Elem	ents
Code		on Section Section Section Section Delta 50 Delta 60 Weight (Kg) Wall Stays (Suitable Fitting) ht Width Height Height Width m) B (mm) C (mm) D (mm) E (mm) BTU's Watts BTU's Watts Empty Filled HAN103 HAN104 HAN205 HAN206 LD055																1200W Output	1500W Output	2000W Output	
Code	A (mm)	B (mm)	C (mm)	D (mm)	E (mm)	BTU's	Watts	BTU's	Watts	Empty	Filled	HAN103	HAN104	HAN205	HAN206	LD055	LD056	RTO035	Min sections	Min sections	Min sections
LD080/081	670	195	500	115	76	431	126	532	156	14.9	17.3	$\checkmark$	$\checkmark$	$\checkmark$	$\checkmark$	$\checkmark$	$\checkmark$	Х	8 (10‡)	8 (12‡)	9 (16‡)
LD082/083	975	195	790	140	80	591	173	755	221	24.6	28.5	$\checkmark$	$\checkmark$	$\checkmark$	$\checkmark$	$\checkmark$	$\checkmark$	Х	7 (7‡)	8 (9‡)	9 (12‡)

(Electric Heating Elements) ‡Denotes the minimum number of sections required to achieve maximum heat output for the heating element. For the full range/finishes of electric heating elements, see page 75





Hand Burnished Height 950mm



Vintage Copper Height 660mm

More paint finishes on page 3

### The Rococo 1 Column

With elegant French styling featuring a decorative eared scroll top, the Rococo offers our largest range of models of one design.

With 6 models across the range, the Rococo cast iron radiator comes in a choice of 660mm and 950mm single columns, ideal for narrow spaces such as hallways, 560mm and 960mm 2 columns and 460mm and 780mm 3 columns, great for when heating larger rooms.

With such variety available, this allows the option to complete a whole project with one radiator style.

Bring out the beauty of the decoration by utilising the burnished or patina finishes.



I Column



I Column



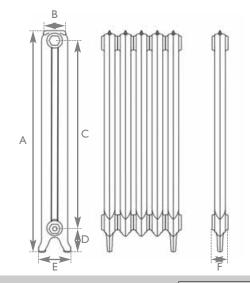
Height 660mm

I Column



Highlight Polish Height 660mm I Column





																				Elec	tric Heating Elem	ents
Code	Section	\A/idth	Hoight	Hoight	\A/idth	Dopth	Delt		Delt		Weigh	,				(Suitable I	0/				1500W Output	2000W Output
Code	A (mm)	B (mm)	C (mm)	D (mm)	E (mm)	F (mm)	BTU's	Watts	BTU's	Watts	Empty	Filled	HAN103	HAN104	HAN205	HAN206	LD055	LD056	RTO035	Min sections	Min sections	Min sections
LD221/222	660	115	500	110	140	75	237	69	297	87	8. I	10.1	$\checkmark$	$\checkmark$	$\checkmark$	$\checkmark$	$\checkmark$	$\checkmark$	✓	8 (17‡)	8 (22‡)	9 (29‡)
LD217/218	950	115	790	110	140	75	329	96	410	120	10.8	12.1	$\checkmark$	8 (12‡)	8 (16‡)	9 (21‡)						





# The Rococo 1 Column



### The Rococo 2 Column

With elegant French styling featuring a decorative eared scroll top, the Rococo offers our largest range of models of one design.

With 6 models across the range, the Rococo cast iron radiator comes in a choice of 660mm and 950mm single columns, ideal for narrow spaces such as hallways, 560mm and 960mm 2 columns and 460mm and 780mm 3 columns, great for when heating larger rooms.

With such variety available, this allows the option to complete a whole project with one radiator style.

Bring out the beauty of the decoration by utilising the burnished or patina finishes.





Hammered Gold Height 960mm

Highlight Polish Height 560mm

More paint finishes on page 3



Height 960mm

2 Columns





Autumn Gold

2 Columns

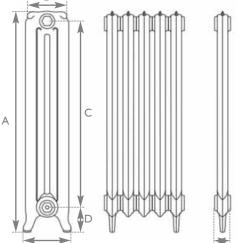
Height 560mm



Antiqued F&B Eating Room Red Height 560mm 2 Columns



F&B Mole's Breath Height 960mm 2 Columns



	Section Section Section Section Section Delta 50 Delta 60 Weight (Kg) Wall Stays (Suitable Fitting)														Elec	tric Heating Elem	ents					
Code	Lloight	\A/; dala	Llaight	Haight	\A/; dala	Denth	2 0.0				0	( 0/			,	·	0/				1500W Output	2000W Output
Code	A (mm)	B (mm)	C (mm)	D (mm)	E (mm)	F (mm)	BTU's	Watts	BTU's	Watts	Empty	Filled	HAN103	HAN104	HAN205	HAN206	LD055	LD056	RTO035	Min sections	Min sections	Min sections
LD232/233	560	185	400	110	205	73	288	85	361	106	8.0	9.5	$\checkmark$	$\checkmark$	$\checkmark$	$\checkmark$	$\checkmark$	$\checkmark$	$\checkmark$	8 (14‡)	9 (18‡)	9 (24‡)
TBK088/089	960	185	790	110	205	76	489	143	616	181	16.6	19.4	$\checkmark$	$\checkmark$	$\checkmark$	$\checkmark$	$\checkmark$	$\checkmark$	$\checkmark$	7 (8‡)	8 (10‡)	9 (14‡)

(Electric Heating Elements) ‡Denotes the minimum number of sections required to achieve maximum heat output for the heating element. For the full range/finishes of electric heating elements, see page 75



The Rococo 2 Column

49





Hand Burnished Height 460mm

More paint finishes on page 3

### The Rococo 3 Column

With elegant French styling featuring a decorative eared scroll top, the Rococo offers our largest range of models of one design.

With 6 models across the range, the Rococo cast iron radiator comes in a choice of 660mm and 950mm single columns, ideal for narrow spaces such as hallways, 560mm and 960mm 2 columns and 460mm and 780mm 3 columns, great for when heating larger rooms.

With such variety available, this allows the option to complete a whole project with one radiator style.

Bring out the beauty of the decoration by utilising the burnished or patina finishes.





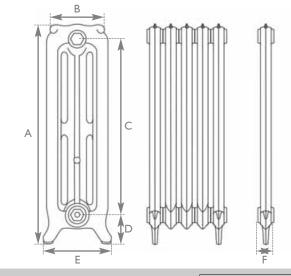
ntiqued French Grey Height 780mm 3 Columns

F&B Brassica Height 460mm 3 Columns



Parchment White Height 460mm 3 Columns





																				Elect	tric Heating Elem	ents
Call				Section Height			Delt	a 50	Delt	a 60	Weigh	nt (Kg)		١	Vall Stays	(Suitable F	itting)			1200W Output	1500W Output	2000W Output
Code	A (mm)	B (mm)	C (mm)	D (mm)	E (mm)	F (mm)	BTU's	Watts	BTU's	Watts	Empty	Filled	HAN103	HAN104	HAN205	HAN206	LD055	LD056	RTO035	Min sections	Min sections	Min sections
TBK065/066	460	225	280	110	250	75	289	85	362	106	9.6	10.7	$\checkmark$	√	$\checkmark$	$\checkmark$	$\checkmark$	$\checkmark$	✓	8 (14‡)	8 (18‡)	9 (24‡)
LD030/031*	780	225	600	110	250	66	467	137	592	174	15.2	17	$\checkmark$	$\checkmark$	$\checkmark$	$\checkmark$	$\checkmark$	$\checkmark$	~	9 (9‡)	9 (11‡)	10 (15‡)





## The Chelsea

The design was originally commissioned for Chelsea Barracks officers mess, circa 1900. The Chelsea cast iron radiator is elaborately decorated with a flowing leaf design and embellished with a rose detail on the both the outer leg sections and the inlet bushings. Selecting an antique patina or the highlight polish can be used to further enhance this unique cast iron radiator.

This unusual design would make a statement in any room and with a height of 675mm would fit under most window sills.

For our full range of accessories including valves, wall stays and bleed nipples see pages 68-75.



Hammered Gold Height 675mm

More paint finishes on page 3



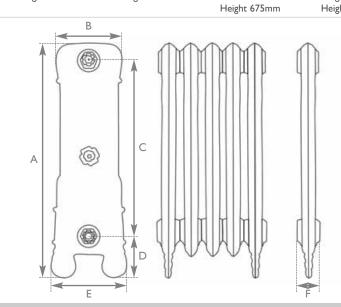
Height 675mm

F&B Pavilion Gray Height 675mm

Blue

Roberson Regency Gold Height 675mm





																				Elect	tric Heating Elem	ents
Code	Section Height				Width	Depth	Delt				Weigh	,			Vall Stays	·	0/				1500W Output	2000W Output
Code	A (mm)						BTU's	Watts	BTU's	Watts	Empty	Filled	HAN103	HAN104	HAN205	HAN206	LD055	LD056	RTO035	Min sections	Min sections	Min sections
LD063/064	675	195	500	125	220	66	338	99	426	125	13.3	14.8	$\checkmark$	$\checkmark$	$\checkmark$	$\checkmark$	Х	$\checkmark$	$\checkmark$	9 (12‡)	9 (15‡)	10 (20‡)







Hand Burnished Height 980mm

The Orleans

The fluid lines inspired by the Art Nouveau movement ensure this cast iron radiator will make a statement in any room. With a height of 980mm, this impressive radiator provides an exceptional heat output of 468 BTU's per section making it the perfect choice for heating larger spaces. This model can be used as either floor standing or wall mounted.

Accentuate the detail further by choosing from our antiqued patina finish or the extravagant hand burnished.

Carron cast iron radiators include **FREE UK Mainland delivery** (Minimum spend and T&Cs apply)





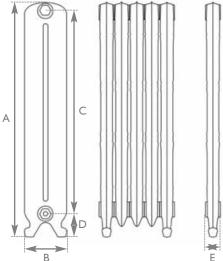
F&B Shadow White Height 980mm





Height 980mm





																			Elect	tric Heating Elem	ents
Code	Section         Section         Section         Section         Section         Section         Section         Wall Stays         Section         Section																1500W Output	2000W Output			
Code	A (mm)	B (mm)	C (mm)	D (mm)	E (mm)	BTU's	Watts	BTU's	Watts	Empty	Filled	HAN103	HAN104	HAN205	HAN206	LD055	LD056	RTO035	Min sections	Min sections	Min sections
LD236/237	980	175	840	100	65	468	137	593	174	17.3	20.0	$\checkmark$	$\checkmark$	$\checkmark$	$\checkmark$	$\checkmark$	$\checkmark$	Х	9 (9‡)	9 (11‡)	10 (15‡)

(Electric Heating Elements) ‡Denotes the minimum number of sections required to achieve maximum heat output for the heating element. For the full range/finishes of electric heating elements, see page 75





### The Tuscany

The subtle pattern detail with symmetrical vertical lines, create a contemporary feel to the Tuscany cast iron radiator. The concave section profile and the curvature of the top makes this suitable for both modern and period settings. Suiting the darker range of the paint palette, this elegant cast iron radiator would prove a great addition to any room.

This radiator can be either floor standing or wall mounted, available in a height of 765mm commanding a BTU output of 372 per section.

Follow Us On Social Media





F&B Brassica





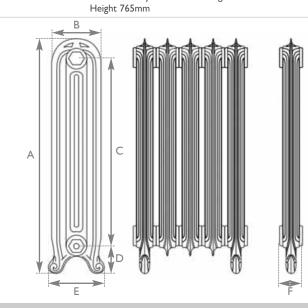
F&B Parma Gray Height 765mm

More paint finishes on page 3





Roberson Warm Platinum Height 765mm



																				Elec	tric Heating Elem	ents
Code			Section Height					ta 50	Delt	a 60	Weigh	nt (Kg)		١	Nall Stays	(Suitable F	itting)			1200W Output	1500W Output	2000W Output
Code			C (mm)					Watts	BTU's	Watts	Empty	Filled	HAN103	HAN104	HAN205	HAN206	LD055	LD056	RTO035	Min sections	Min sections	Min sections
TBK040/04	I 765	160	600	100	180	77	372	109	468	137	8.6	10.4	$\checkmark$	8 (11‡)	8 (14‡)	9 (18‡)						



## The Vertical Enderby (Steel Radiators)



TOW213 TOW214 TOW215 58

1910

1910

100

100

376

465

15mm / 1/2"

15mm / 1/2"

4293 1259 5426 1591 40.2 57.7

5367 1574

6784 1990 50.2 72.1



## The Enderby (Steel Radiators) - Up To 65% Lighter Than Cast Iron Radiators



4109

1947 571

2534 743

3311 971 4185 1227 27.7 41.5

4286

5194

2461

5418 1589 35.9

6401 1877 42.4 63.5

1485

24.4

Х

X

Х

16.3

21.2 31.8

15mm / 1/2

15mm / 1/2'

15mm / 1/2'

15mm / 1/2'

15mm / 1/2"

15mm / 1/2" 5064

465

599

999

17

710

710

710

100

100

100

60

TOW211

TOW212





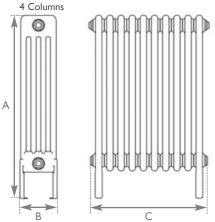
Height 710mm 4 Columns, 10 sections

4 Columns, 13 sections

Height 710mm 4 Columns, 17 sections

Height 710mm 4 Columns, 22 sections

Height 710mm 4 Columns, 26 sections



### Available In Over 2,000 Painted Colours

Upto 65% lighter than cast iron radiators, the Enderby steel radiators are ideal for projects where weight is a crucial factor.

All steel radiators come with a 5 year guarantee and Free UK Mainland Delivery (T&Cs Apply)

Steel radiators can be painted in over 2,000 colours from the RAL and Cromadex with a colour match service available.

Code	Number	of	Height		Width	Inlet Size	Delt	ta 50	Delt	ta 60	Weigh	t (Kg)			Wall Stays	(Suitable F	itting)			Electric Heating Element
Code	Columns		A (mm)	B (mm)	C (mm)	inice size	BTU's	Watts	BTU's	Watts	Empty	Filled	HAN103	HAN104	HAN205	HAN206	LD055	LD056	RTO035	I200W Output
TOW216	4	10	710	140	460	15mm / 1/2"	2472	725	3125	916	23.5	35.0	$\checkmark$	$\checkmark$	$\checkmark$	$\checkmark$	Х	Х	Х	Х
TOW217	4	13	710	140	592	15mm / 1/2"	3214	943	4062	1192	30.6	45.5	$\checkmark$	$\checkmark$	$\checkmark$	$\checkmark$	Х	Х	Х	~
TOW218	4	17	710	140	768	15mm / 1/2"	4203	1233	5313	1559	40.0	59.5	~	$\checkmark$	$\checkmark$	$\checkmark$	Х	Х	Х	$\checkmark$
TOW219	4	22	710	140	988	15mm / 1/2"	5439	1595	6875	2016	51.8	77.0	~	$\checkmark$	$\checkmark$	$\checkmark$	Х	Х	Х	~
TOW220	4	26	710	140	1164	15mm / 1/2"	6428	1885	8125	2383	61.2	91.0	~	$\checkmark$	$\checkmark$	$\checkmark$	Х	Х	Х	~

The inserted cast iron radiators can be painted in your choice of colour. More paint finishes on page 3



TOW101 Welbourne Chrome Finish Towel Radiator With 8 White Steel Radiator Sections

### **Towel Radiators**

Influenced by original Victorian designs, these towel rails are available in a high quality chrome or copper finish.

They come with an integral radiator in cast iron or steel options, offering an attractive and efficient bathroom solution.

These copper plated towel rails are supplied un-lacquered. You can leave the surface to naturally tarnish over a period of use/time, or maintain the finish using a metal polish. We would recommend Autosol metal polish as being a suitable product to achieve this.



TOW107 Broughton Chrome Finish Towel Radiator With 6 Victorian Cast Iron Radiator Sections (Shown in F&B Lamp Room Gray)



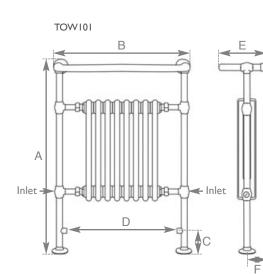
TOW108 Broughton Copper Finish Towel Radiator With 6 Victorian Cast Iron Radiator Sections (Shown in Buttermilk)

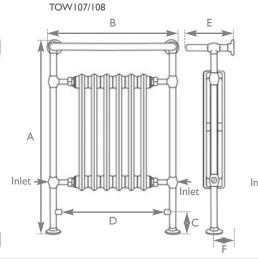


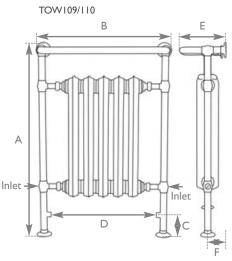
TOW109 Wilsford Chrome Finish Towel Radiator With 5 Rococo Cast Iron Radiator Sections (Shown In Foundry Grey)



TOW 110 Wilsford Copper Finish Towel Radiator With 5 Rococo Cast Iron Radiator Sections (Shown In Hammered Bronze)







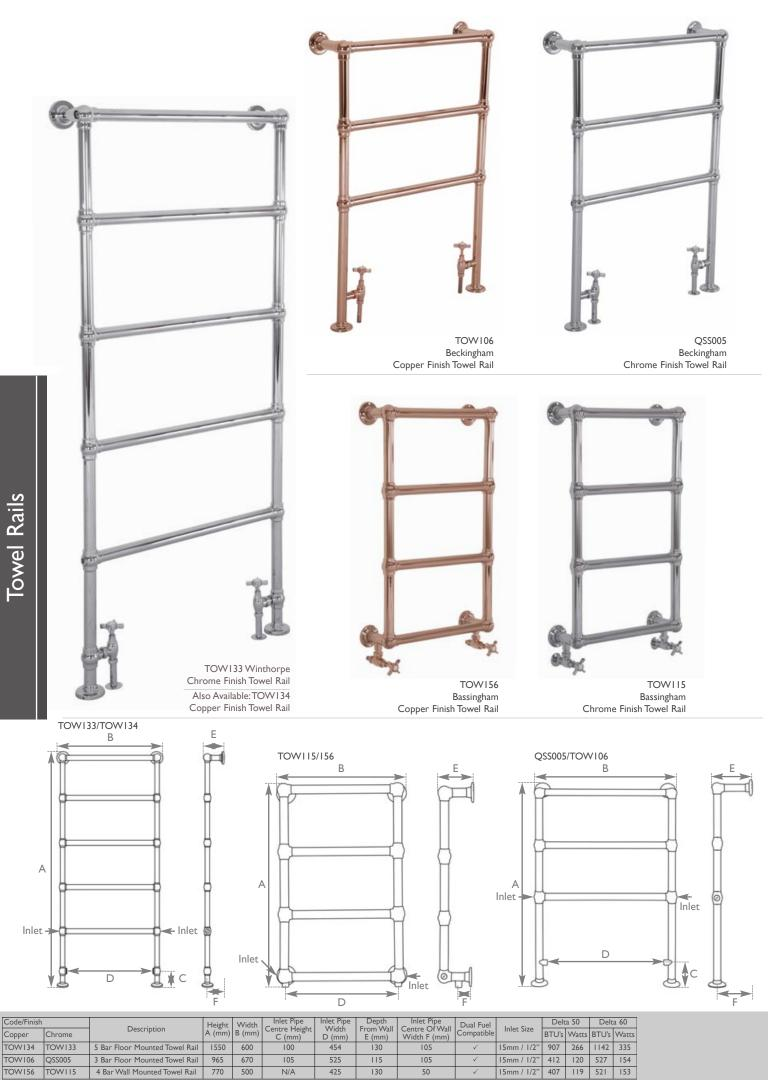
Code/Finish	ı	<b>D</b>	Height	Width	Inlet Pipe	Inlet Pipe	Depth	Inlet Pipe	Dual Fuel		Delt	a 50	Delt	a 60
Copper	Chrome	Description	A (mm)		Centre Height C (mm)	Width D (mm)	From Wall E (mm)	Centre Of Wall Width F (mm)	Compatible	Inlet Size	BTU's	Watts	BTU's	Watts
N/A	TOWI0I	Floor Mounted Towel Radiator	960	670	105	530	235	90	$\checkmark$	15mm / 1/2"	2944	862	3730	1093
TOW108	TOW107/F	Floor Mounted Towel Radiator	965	675	105	528	250	100	~	15mm / 1/2"	1900	557	2407	705
TOW110	TOW109/F	Floor Mounted Towel Radiator	965	675	105	528	250	100	$\checkmark$	15mm / 1/2"	1776	520	2250	659

TOW107F & TOW109F have Hand Burnished integral cast iron radiator sections



TOW107F Broughton With A Hand Burnished Radiator Insert 63

Manna Mark





5m



### The Colossus

An ample framed towel rail, its design is a classic style but with striking knuckles and it boasts 40mm wide tubing that gives it a grand and impressive feel.

The bigger dimensions result in an increased heat output and it is dual fuel compatible.

Carron Towel Rails include **FREE UK Mainland delivery** (Minimum spend and T&Cs apply)

Follow Us On Social Media



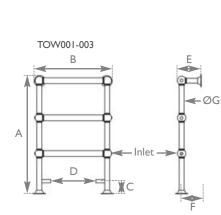


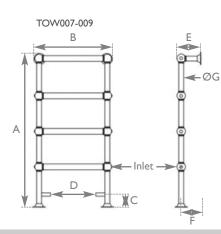


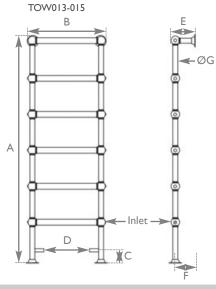
TOW001 Colossus Copper Finish Towel Rail



Colossus Chrome Finish Towel Rail







Code/Finish	I			Height	Width	Inlet Pipe	Inlet Pipe	Depth	Inlet Pipe	Diameter	Dual Fuel	1.1	Delt	a 50	Delt	:a 60
Copper	Chrome	Nickel	Description	A (mm)	B (mm)	Centre Height C (mm)	Width D (mm)	E (mm)	Centre Of Wall Width F (mm)	G (mm)	Compatible	Inlet Size	BTU's	Watts	BTU's	Watts
TOW001	TOW002	TOW003	3 Bar Floor Mounted Towel Rail	1000	650	105	380	200	150	40	$\checkmark$	15mm / 1/2"	558	163	714	209
TOW007	TOW008	TOW009	4 Bar Floor Mounted Towel Rail	1300	650	105	380	200	150	40	$\checkmark$	15mm / 1/2"	717	209	918	268
TOW013	TOW014	TOW015	6 Bar Floor Mounted Towel Rail	1800	650	105	380	200	150	40	$\checkmark$	15mm / 1/2"	985	288	1261	369



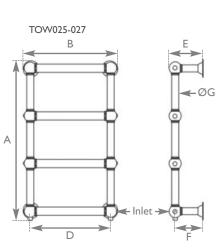




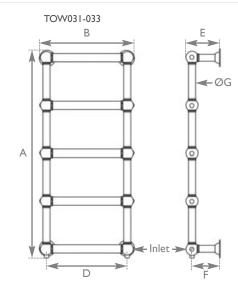




TOW019 Colossus Copper Finish Towel Rail

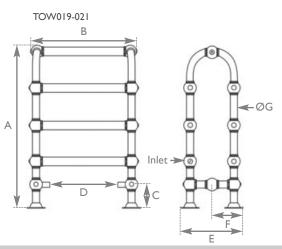


Left: Chrome Finish



Code/Finish	I.		<b>D</b>	Height	Width	Inlet Pipe	Inlet Pipe	Depth	Inlet Pipe	Diameter	Dual Fuel		Delt	a 50	Delt	a 60
Copper	Chrome	Nickel		A (mm)			Width D (mm)		Centre Of Wall Width F (mm)	G (mm)	Compatible	Inlet Size	BTU's	Watts	BTU's	Watts
TOW025	TOW026	TOW027	4 Bar Wall Mounted Towel Rail	1000	600	N/A	500	186	150	40	$\checkmark$	15mm / 1/2"	673	198	862	253
TOW031	TOW032	TOW033	5 Bar Wall Mounted Towel Rail	1300	600	N/A	500	186	150	40	~	15mm / 1/2"	824	241	1055	309





Code/Fin	sh		Description		Width	Inlet Pipe	Inlet Pipe Width	Depth	Inlet Pipe	Diameter	Dual Fuel	Inlet Size	Delt	Delta 50 D		ta 60
Copper	Chrome	Nickel	Description		Height Width A (mm) B (mm)	Centre Height C (mm)	D (mm)	E (mm)	Width F (mm)		Compatible	Inlet Size	BTU's	Watts	BTU's	Watts
TOW019	TOW020	TOW021	7 Bar Horse Towel Rail	935	625	130	370	350	180	40	$\checkmark$	15mm / 1/2"	1264	370	1618	474





HAN017 Daisy Wheel Manual Valve Antiqued Brass Finish, I 5mm Inlet, 3/4" Radiator Bush Required



HAN014 Daisy Wheel Manual Valve Brass Finish, 15mm Inlet, 3/4" Radiator Bush Required

# Valves

Select from over 15 manual valves in a variety of finishes including Antique Brass, Black Nickel, Satin Nickel, Chrome and Brass. Also available with the added advantage of a thermostatic feature on the 'Crocus and Kingsgrove' styles.

Matching pipe shrouds are also available to match the finish of the valve and are finished in Antique Brass, Black Nickel, Satin Nickel, Chrome and Brass.

All valves have a 3 year guarantee.

Follow Us On Social Media





Kingsgrove Thermostatic Valve Brass Finish, 15mm Inlet, 1/2" Radiator Bush Required



HAN001 Kingsgrove Thermostatic Valve Chrome Finish, 15mm Inlet, 1/2" Radiator Bush Required





LD090 Brumpton Manual Valve Brass Finish, I 5mm Inlet, I/2" Radiator Bush Required



LD091 Brumpton Manual Valve Chrome Finish, I5mm Inlet, I/2" Radiator Bush Required



HAN016 Daisy Wheel Manual Valve Satin Nickel Finish, 15mm Inlet, 3/4" Radiator Bush Required



HAN015 Daisy Wheel Manual Valve Chrome Finish, 15mm Inlet, 3/4" Radiator Bush Required









HAN020 Kingsgrove Thermostatic Valve Antiqued Brass Finish, 15mm Inlet, 1/2" Radiator Bush Required



Kingsgrove Thermostatic Valve Satin Nickel Finish, 15mm Inlet, 1/2" Radiator Bush Required



LD116 Telford Manual Valve Chrome Finish, 15mm Inlet, 1/2" Radiator Bush Required



LD117 Telford Manual Valve Satin Nickel Finish, 15mm Inlet, 1/2" Radiator Bush Required





HAN004 Crocus Wheel Thermostatic Valve Antiqued Brass Finish, 15mm Inlet, I/2" Radiator Bush Required



HAN003 Crocus Wheel Thermostatic Valve Black Nickel Finish, 15mm Inlet, 1/2" Radiator Bush Required



Valves



OSS044 Crocus Wheel Manual Valve Chrome Finish, 15mm Inlet, 1/2" Radiator Bush Required



HAN010 Crocus Wheel Manual Valve Satin Nickel Finish, 15mm Inlet, 1/2" Radiator Bush Required





HAN013 Towel Rail Manual Valve Copper Finish, 15mm Inlet, 1/2" Radiator Bush Required



HAN011 Towel Rail Manual Valve Nickel Finish, 15mm Inlet, 1/2" Radiator Bush Required





HAN005 Crocus Wheel Thermostatic Valve Satin Nickel Finish, 15mm Inlet, 1/2" Radiator Bush Required



HAN023 Crocus Wheel Thermostatic Valve Chrome Finish, I5mm Inlet, 1/2" Radiator Bush Required

QSS046

Crocus Wheel Manual Valve

1/2" Radiator Bush Required

Black Nickel Finish, 15mm Inlet,



Pipe Sleeve & Floor Plate Kits (Sold as Pairs)



HAN007

Crocus Wheel Manual Valve

1/2" Radiator Bush Required

Antiqued Brass Finish, 15mm Inlet,

HAN099 Pipe Sleeve Kit 130mm Pipe (Height) To Fit 15mm Pipe Antiqued Brass Finish



Brass Finish



Pipe Sleeve Kit I 30mm Pipe (Height) To Fit I 5mm Pipe Black Nickel Finish

Pipe Sleeve Kit 130mm Pipe (Height) To Fit 15mm Pipe Chrome Finish



Valves











BWP041 Luxury Air Bleed Valve Brass Finish

BWP042 Luxury Air Bleed Valve Chrome Finish

BWP043 Luxury Air Bleed Valve Polished Nickel Finish

BWP044 Luxury Air Bleed Valve Black Nickel Finish

BWP045 Luxury Air Bleed Valve Copper Finish





HAN084 Bleed Nipple Brass Finish








LDIII Bleed Nipple Chrome Finish










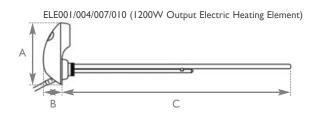
Anthracite With Black Flex Finish

Satin With Grey Flex Finish

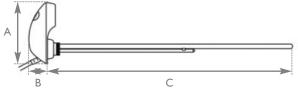




Gold With Gold Flex Finish



ELE002/005/008/011 (1500W Output Electric Heating Element)



Code (1200W Output)	Height A (mm)	Width B (mm)	Width C (mm)	Bush Required (Inch)	Finish	Flex Finish
ELE00 I	125	40	470	1/2	Anthracite	Black
ELE004	125	40	470	1/2	Satin	Grey
ELE007	125	40	470	1/2	Quartz	White
ELE010	125	40	470	1/2	Gold	Gold

Code (15000W Output)	Height A (mm)	Width B (mm)	Width C (mm)	Bush Required (Inch)	Finish	Flex Finish
ELE002	125	40	520	3/4	Anthracite	Black
ELE005	125	40	520	3/4	Satin	Grey
ELE008	125	40	520	3/4	Quartz	White
ELEOII	125	40	520	3/4	Gold	Gold

Α

В

ELE003/006/009/012 (2000W Output Electric Heating Element)

С Code (2000W Output) ELE003 Heigh A (mm) Bush Vidth B Width C Flex Finish Finish Require (Inch) 3/4 (mm (mm) Anthracite Satin Black 125 570 40 : , Grey White ELE006 125 40 570 3/4 ELE009 ELE012 570 3/4 125 40 Quartz 125 40 570 3/4 Gold Gold









Solid Brass 300mm

RTO035 Radiator Wall Mounting Bracket

Left: RTO035



Hexagon Shaft Wall Stay Galvanised 150mm

Solid Brass 200mm



LD055 Square Plate Wall Stay Galvanised 160mm







HAN205

LD055

HAN104





Cast	t Iron Ra	diator Co	over	Granite Top To Fit						
Code	Width (mm)	Depth (mm)	Height (mm)	Code	Width (mm)	Depth (mm)	Height (mm)			
RXI53	1790	320	850	HEF249	1830	345	30			



Cast	t Iron Rad	diator Co	ver	Granite Top To Fit						
Code	Width (mm)	Depth (mm)	Height (mm)	Code	Width (mm)	Depth (mm)	Height (mm)			
RX152	1580	320	900	HEF248	1650	355	30			



Cast	t Iron Rad	diator Co	over	Granite Top To Fit						
Code	Width (mm)	Depth (mm)	Height (mm)	Code	Width (mm)	Depth (mm)	Height (mm)			
RX198	1010	320	850	HEF253	1030	345	30			



RX197

Cas	t Iron Rad	liator Co	ver	(	Granite Te	op To Fit	
Code	Width (mm)	Depth (mm)	Height (mm)	Code	Width (mm)	Depth (mm)	Height (mm)
RX197	900	330	900	HEF252	940	355	30



77

Cast Iron Radiator Covers

RX198 & HEF253

2000

a grad and a

# Over 300 Stockists Throughout The UK



# www.carronheating.co.uk Carron

Radiators

T: 01400 263 319 | E: sales@carronheating.co.uk